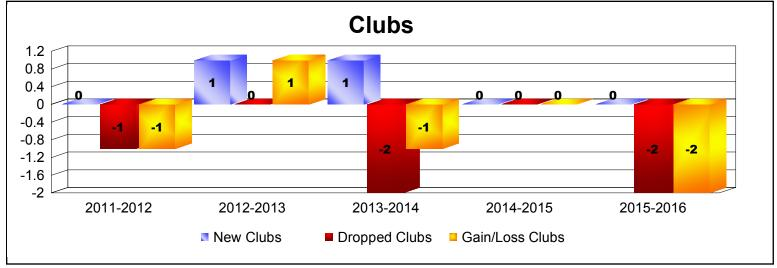
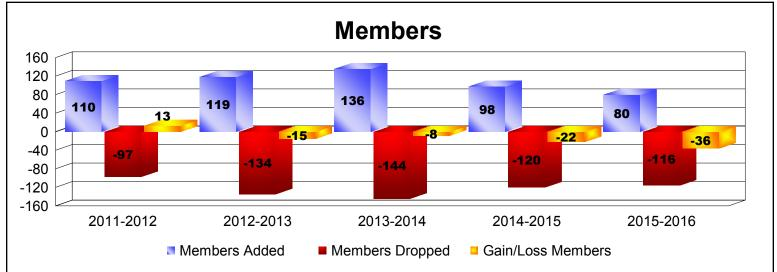
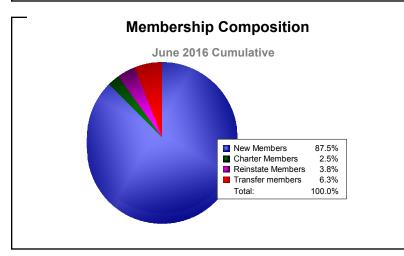
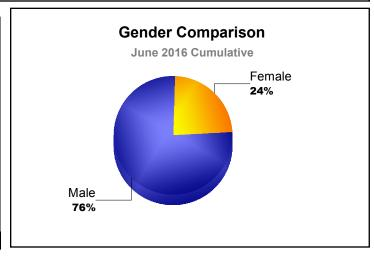
District 105 M As of June 2016 Cumulative

Year	New Clubs	Dropped Clubs	Gain/ Loss Clubs	New Members	Charter Members	Reinstate Members	Transfer Members	Total Member Added	Total Members Dropped	Gain/ Loss Members
2011-2012	0	-1	-1	101	0	6	3	110	-97	13
2012-2013	1	0	1	91	20	3	5	119	-134	-15
2013-2014	1	-2	-1	104	20	4	8	136	-144	-8
2014-2015	0	0	0	90	1	1	6	98	-120	-22
2015-2016	0	-2	-2	70	2	3	5	80	-116	-36
Average	0	-1	-1	91	9	3	5	109	-122	-14









MBR0065 Page 1 of 1 9/15/2016 10:46:55AM